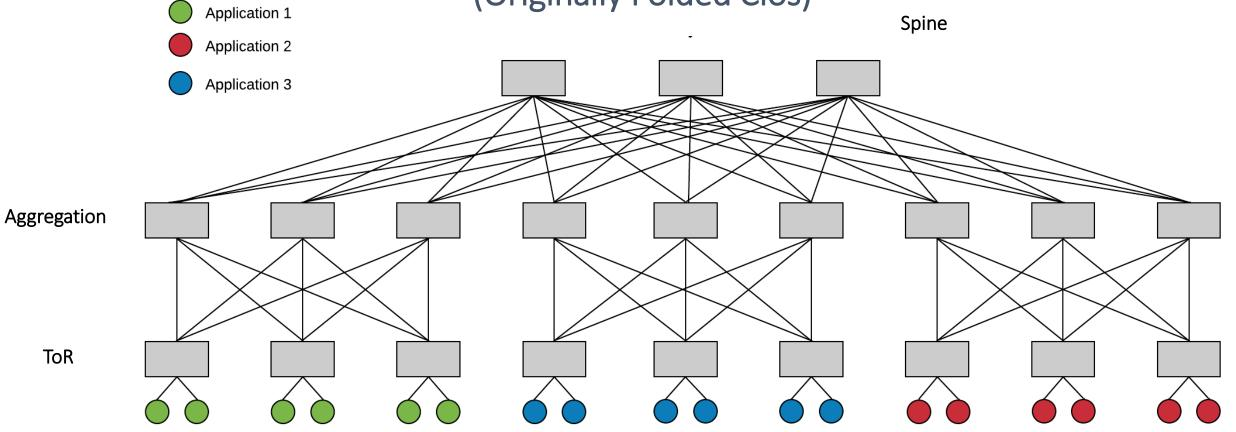


Bandwidth Steering in HPC Using Silicon Nanophotonics

George Michelogiannakis¹, Yiwen Shen², Min Yee Teh², Xiang Meng², Benjamin Aivazi², Taylor Groves¹, John Shalf¹, Madeleine Glick², Manya Ghobadi⁴, Larry Dennison³, Keren Bergman²

¹Lawrence Berkeley National Laboratory, ²Columbia University, ³NVIDIA, ⁴MIT


Standard Static ('Vanilla') Fat Tree Architecture (Originally Folded Clos)



• Fat tree is a proxy for hierarchical topologies

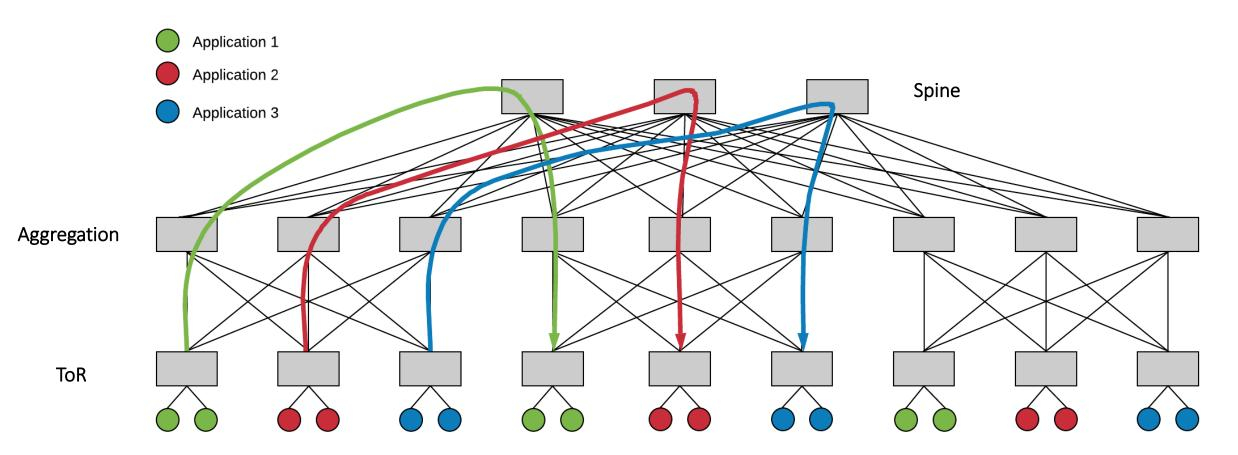


Favorable Task Placement





Worst-Case Placement

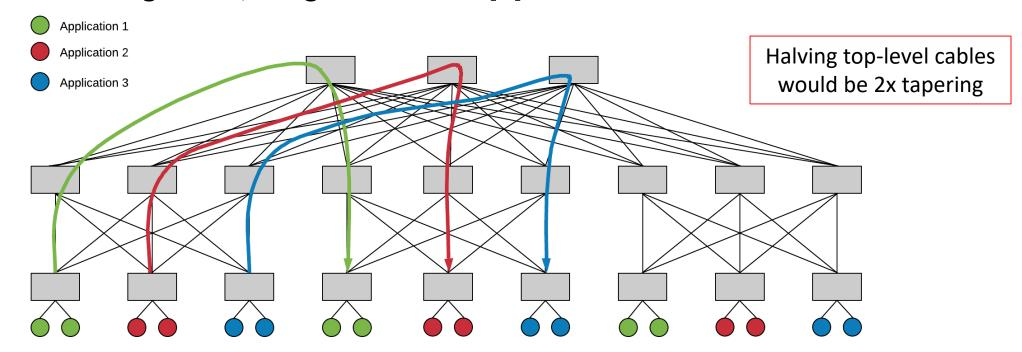


• Inter-pod traffic needs to traverse (+ hops) through spine to connect between pods



The Problem: Bandwidth Tapering

Bandwidth tapering removes higher-level expensive bandwidth <u>Examples</u>: Facebook 4x oversubscription [1], Microsoft up to 5.3x [2] If all traffic uses high level, congestion forms [2]

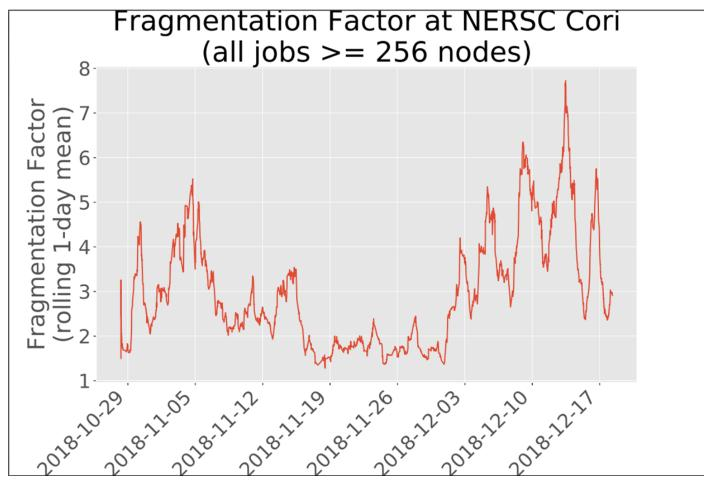


[1] Andreyev, Alexei et al, "Introducing data center fabric, the next-generation Facebook data center network", Facebook engineering, 2014
 [2] Chatzieleftheriou, Andromachi et al, "Larry: Practical Network Reconfigurability in the Data Center", NSDI, 2018

CHANGING WHAT'S POSSIBLE



Fragmentation in NERSC's Cori

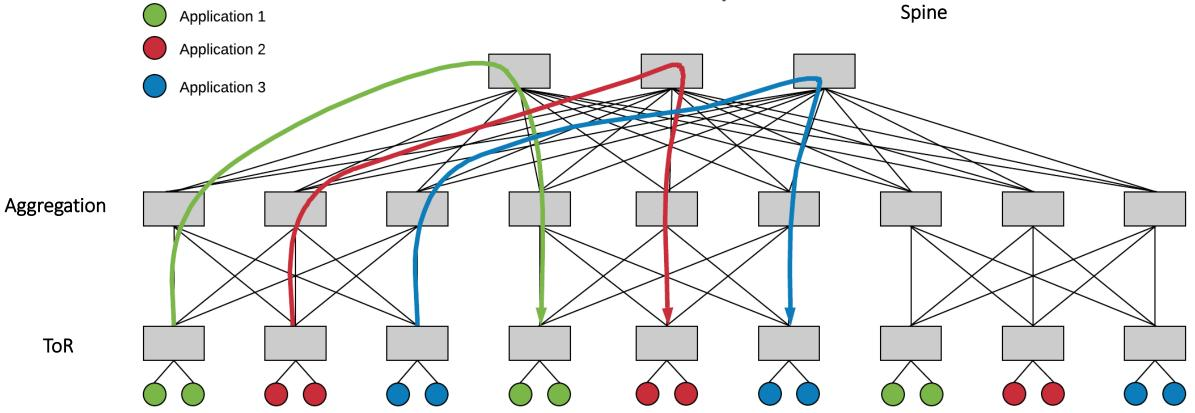


 <u>Metric</u>: Observed number of Aries (Dragonfly) groups that an application spans, divided by the smallest possible number of groups that the application would fit in.



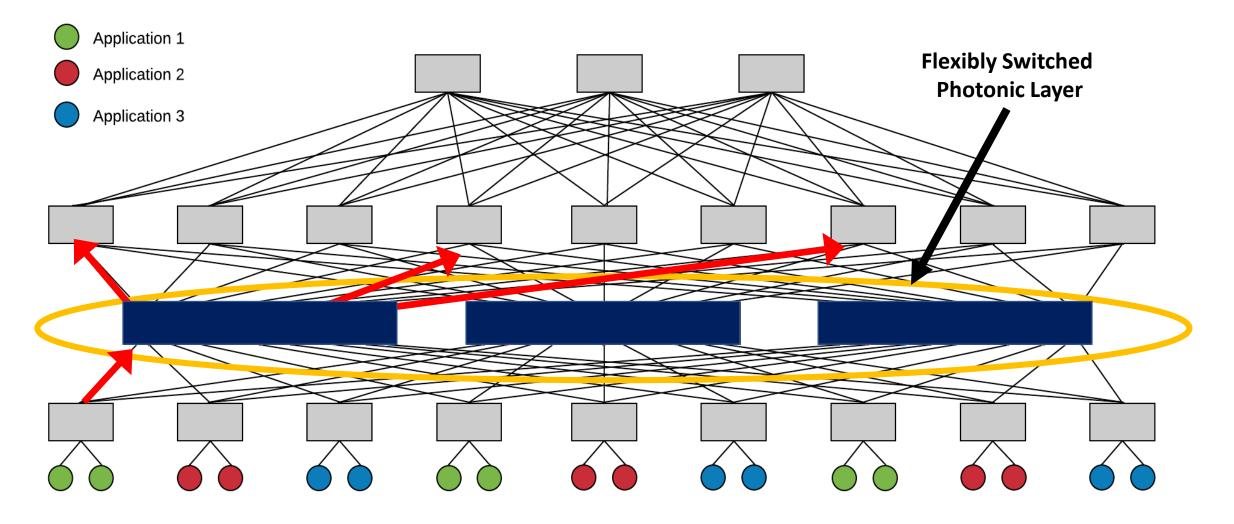


Problem Statement: Recover Locality by Changing Topology Connectivity





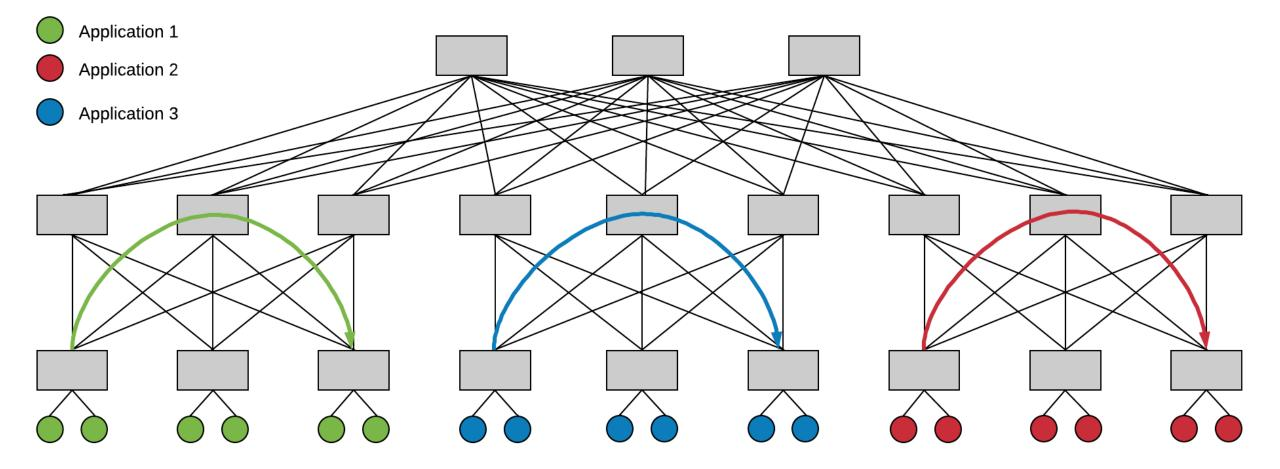
Flexible Fat Tree: Insertion of SiP Switches – Bandwidth Steering







Flexible Fat Tree: Direct Connectivity with Bandwidth Steering



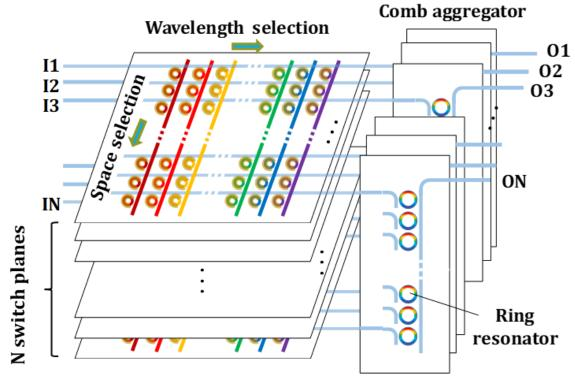




9

Why Optical Switches Efficiently Steer B/W

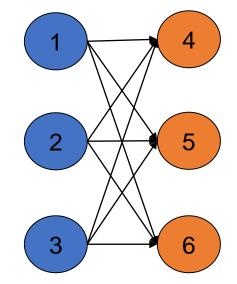
- Negligible dynamic power and latency for traversal
- Orders of magnitude lower static power than modern electronic switches
- However:
 - We avoid consecutive hops in the optical domain to avoid optical loss
 - No buffering inside optical switches. They need to be pre-configured (circuit switching)





Reconfiguration Algorithm

- Traffic estimation or observation
 - A multi-node job starts every 17 seconds
 - PINE switches reconfigure in ~20usec
 - Commercial switches every few msec

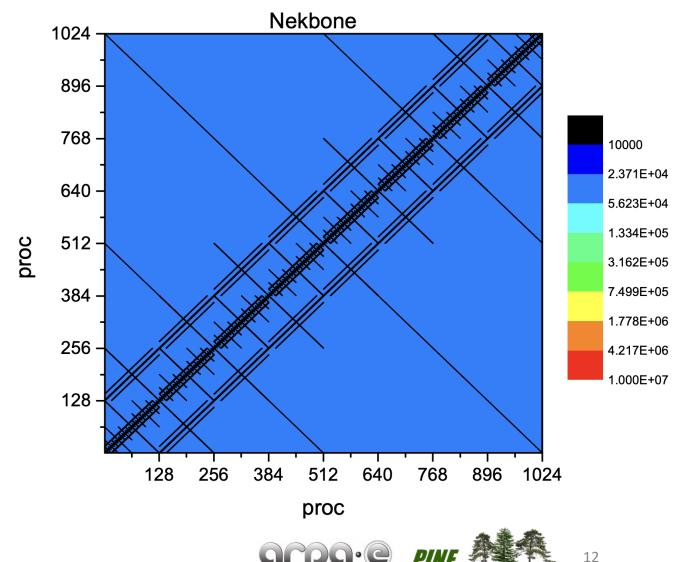


- Algorithm is heuristic. Optimal solution is NP-Complete
 - Iteratively solve in each optical switch a maximum-weight matching problem
 - On-line update matching weights, considering already established links between pod pairs
 - Scalable: O(kr4)
 - k is # of SiP switches in network. r is optical radix and tends to be small



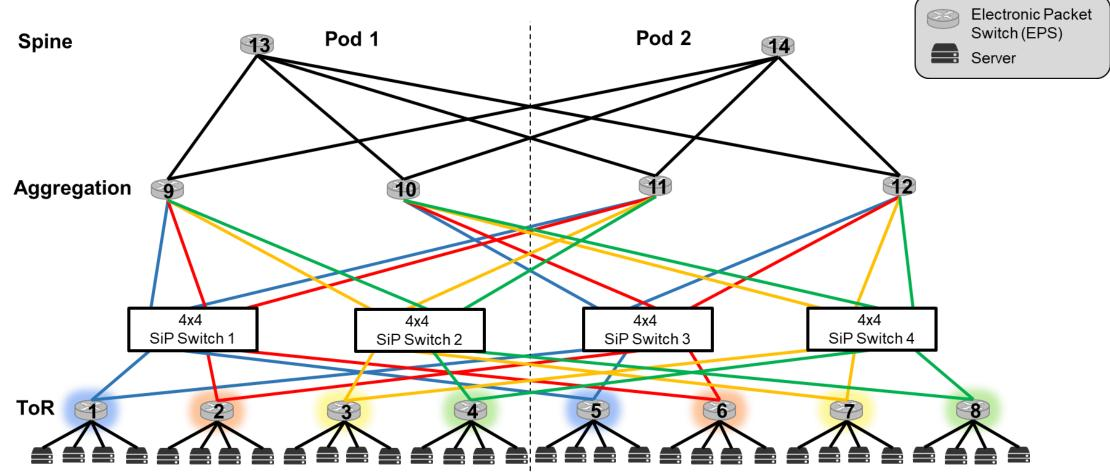
Traffic Patterns Persist

 Applications may go through phases, but the dominant pattern persists throughout



CHANGING WHAT'S POSSIBLE

PINE Prototype System Testbed





- 32 compute nodes composed of VMs on 16 servers, with 10G NICs
- Electronic virtually partitioned from two OpenFlow PICA8 Ethernet packet switches (48 10G SFP+ ports)





PINE Bandwidth Steering Architecture – Fat Tree Topology: Prototype System Testbed

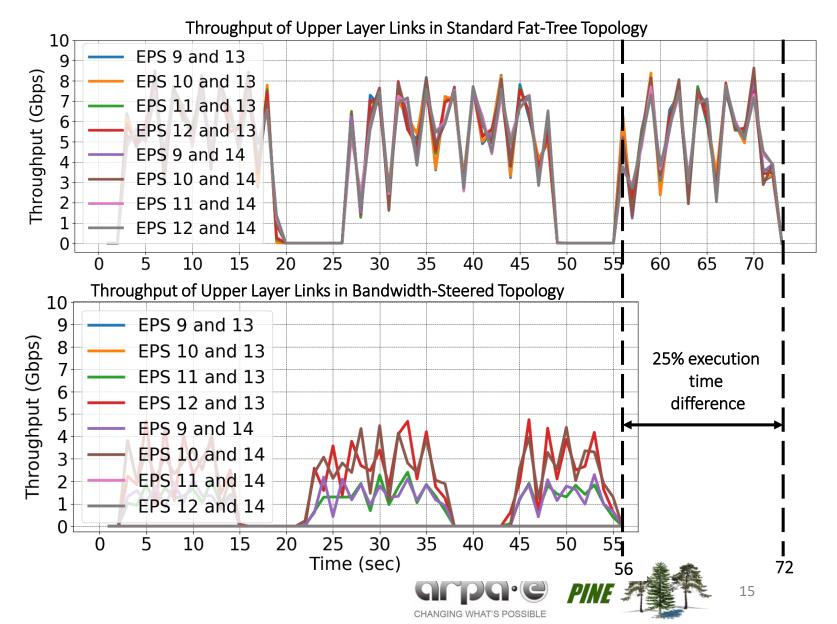




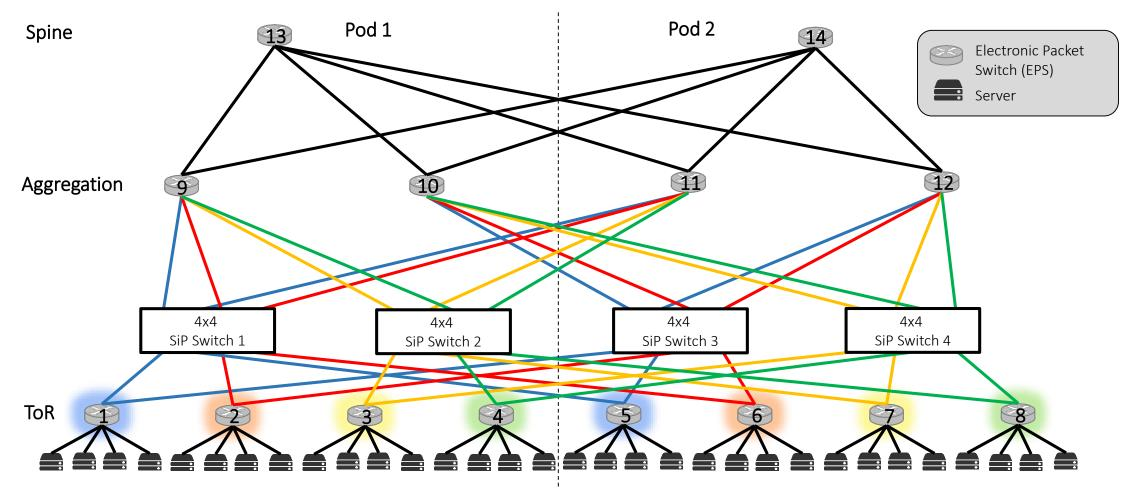


Standard Fat Tree Versus Steered Fat Tree

- Operating skeletonized
 Gyrokinetic Toroidal Code
 (GTC) application with MPI
- Standard Fat Tree: all upper layer links used
- Flexible PINE Fat Tree: Only 4 upper layer links used



2x Oversubscription (B/W Tapering)

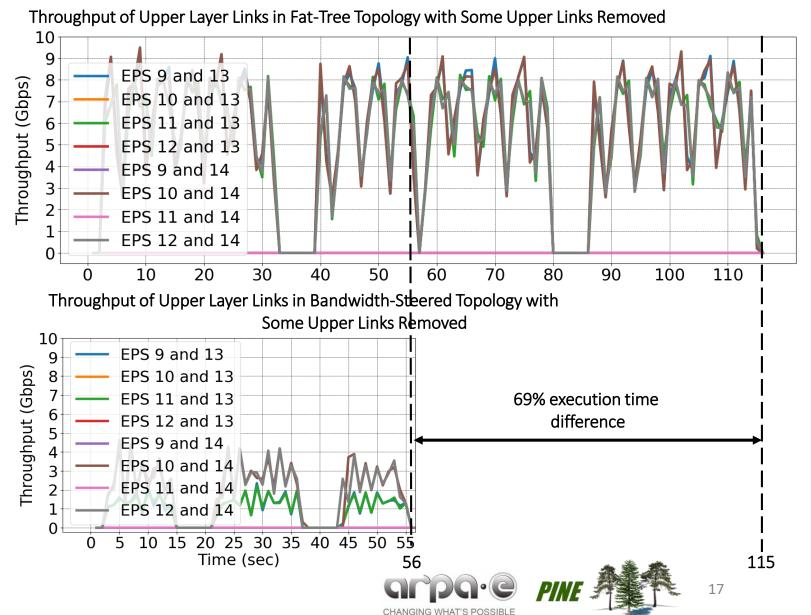


• Remove spine layer links to reduce energy consumption



Flexible Fat Tree Unaffected by Tapering

- Standard Fat Tree: all remaining upper layer links congested
- Flexible Fat Tree: <u>unaffected</u> by removal of links, remains at 56 sec runtime
- 69% faster execution



System-Scale Evaluation Methodology

- Booksim simulator
- Minimal-path routing with oblivious per-packet load balancing
- Network size and radix chosen for each trace
- Randomize placement to simulate fragmentation
- 36x36 Mellanox switches and active optical cables
 - 16x16 SiP optical switches

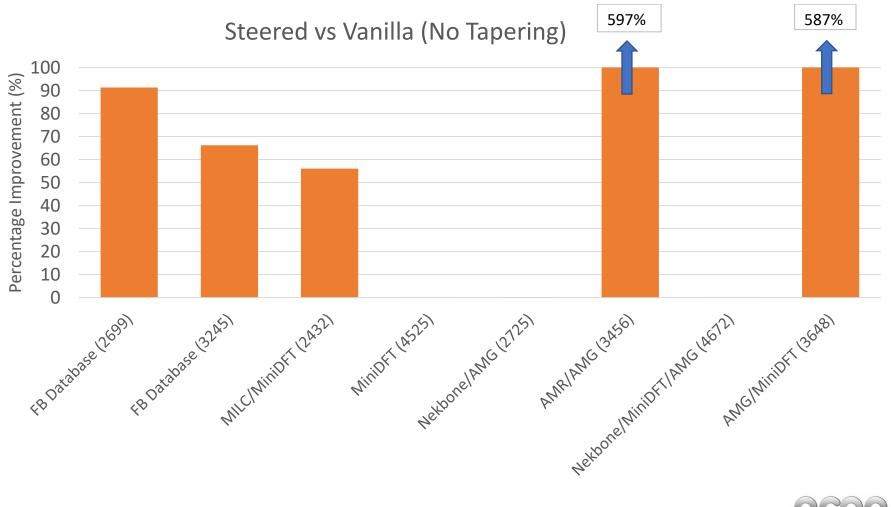


System-Scale Evaluation Traces

Application	Algorithm
Facebook	Production-level database pod
MiniDFT	Plane-wave density functional theory (DFT)
MILC	4D stencil with nearest-neighbor traffic
Nekbone	Poison equation using conjugate gradient iteration
AMG	Algebraic multigrid solver (AMG)
AMR	Adaptive mesh refinement (AMR)



Transactions per Second (Throughput)



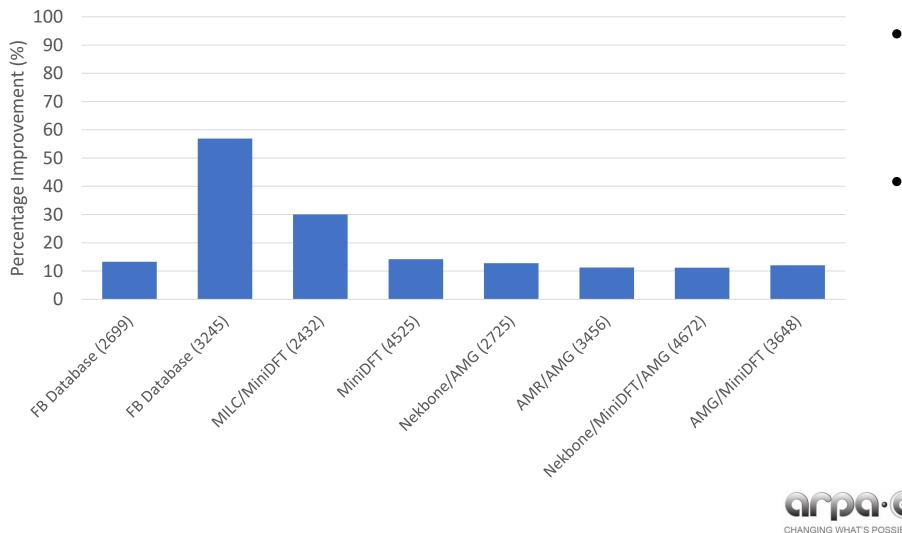
- Average 1.7x improvement
 - Large spread
- Fat tree in the baseline:
 - Operated past saturation at times
 - Load balancing was not perfect





Network Average Latency

Percentage Improvement of Steered vs Vanilla (No Tapering)



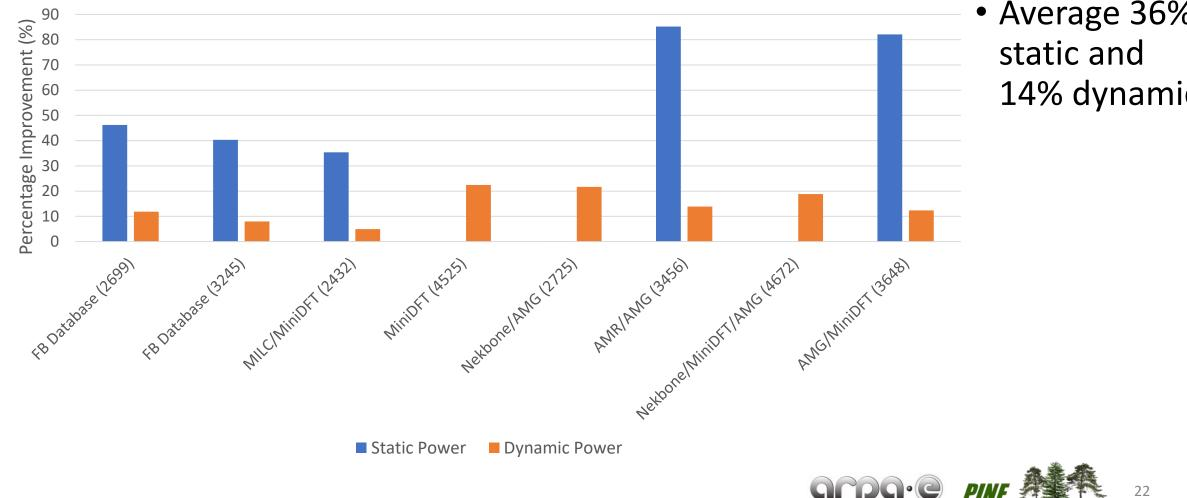
- Average 20% improvement
- Two reasons:
 - Lower hop count
 - Lower congestion in some cases

21



Power Consumption

Average Power per Unit Throughput Improvement



• Average 36% 14% dynamic

CHANGING WHAT'S POSSIBLE

SiP Optical Switch Radix

- If we reduce SiP optical switch radix 8x8, throughput drops appreciably in only two traces
 - Plenty of locality to recover with lower-radix switches
- Much of related work used expensive high-radix optical switches



Related Work / Task Migration

- Previous studies show a disjoint optical network for heavy traffic, optimize for metrics other than tapering and fragmentation, or provide reconfiguration but require large-radix optical switches
- Task migration can take seconds to complete [1]. Our optical switches reconfigure in microseconds. Electronic switches in milliseconds

[1] Chao Wang et al, "Proactive Process-level Live Migration in HPC Environments". SC 2008



Summary

- Bandwidth steering reconstructs locality lost from system fragmentation and reduces higher-level link utilization
 - Therefore, can aggressively taper higher-layers with no performance penalty
- SiP optical switches efficiently change the connectivity of lower layers to match the traffic pattern
- 36% less static and 14% less dynamic power per unit throughput
 - Also 69% faster execution in our testbed



Questions?



